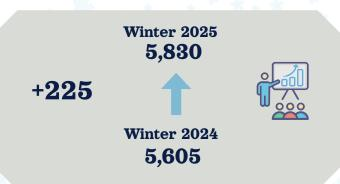
Numbers of the Week

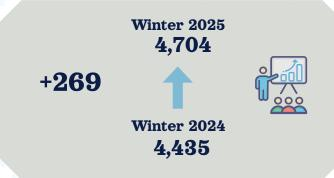
Winter 2025 Credit Enrollment Comparison

The change from 2024 to 2025 shown in parentheses ()

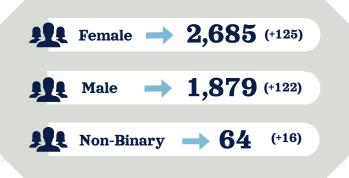
Enrollments



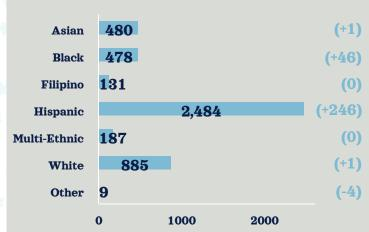
Headcount



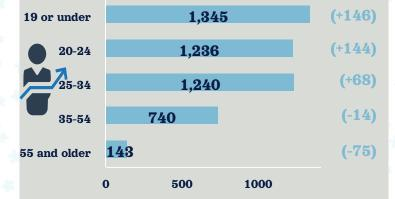
Gender







Age Group



Student Status

Concurrent	396				(+38)
Continuing			3,557		(+265)
First-time	140				(-41)
Returning	200				(-23)
Transfer	411				(+30)
	0	1000	2000	3000	

